
How to Draw a Frog

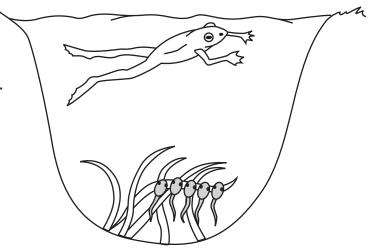
Use these instructions to help you draw a simple cartoon frog.



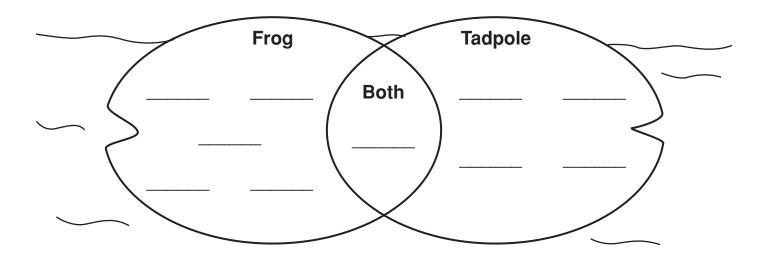
Froggy Facts

Think about frogs and tadpoles. Read the facts.

- 1. It has a tail.
- 2. It uses its sticky tongue to eat bugs.
- 3. It uses its lungs to breathe on land.
- 4. It eats pond plants.
- 5. Its strong legs help it hop.
- 6. It can live in water.
- 7. It can live on land.
- 8. It can't swim well.
- 9. Its webbed feet help it swim.
- 10. It does not have any legs.

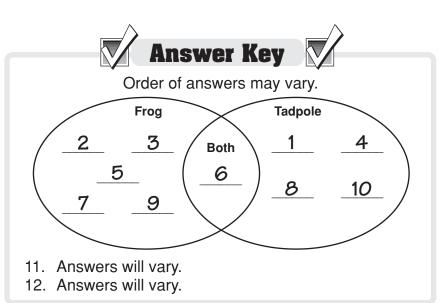


Write each fact's number on one line in the matching space on the diagram.



11.	How are frogs and tadpoles alike?	

12.	How are frogs and tadpoles different?	
	·	



Interesting Frog Facts!



Your eyes are not deceiving you – that's a Goliath frog next to a baby deer!





Frogs come in many shapes and colors all over the world -

except Antarctica!

The large Cane toad, also called "Marine toad" or "Giant toad," range in size from 15-23 cm (6-9 inches), but may get bigger.



This tiny poison frog measures less than 1 cm (1/2 inch).



The Gold frog from Brasilia, the smallest frog at 3/8 inch.



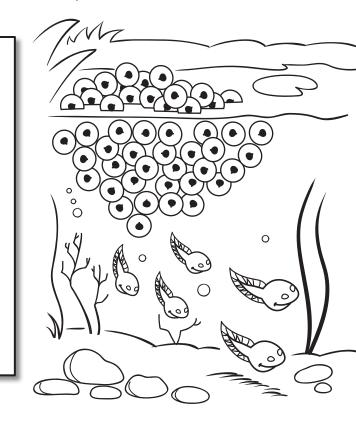
Discovered only 1996 in Cuba, the *Eleutherodactylus iberia* also grows to only

3/8 inch.

From Egg to Frog

Read.

What looks like a clear blob with a black spot? A frog egg does! Frog eggs feel like jelly. They do not have hard shells. Baby frogs, called tadpoles, hatch from the eggs. A tadpole does not look like an adult frog. It has a tiny head and a long tail. A tadpole changes as it grows. It grows legs and its tail gets smaller. Its tail gets shorter and shorter until it is gone. After that happens, it is an adult frog!



Write.

١.	What does a frog egg look like?		
2.	What does a frog egg feel like?		
3.	When frogs hatch, they are called		
4.	Write two ways a tadpole looks different from a frog.		
5	When a tadpole arows what happens to its tail?		



This freebie includes two frog life cycle cut and paste activities and two posters. The two activities allow you to easily differentiate for your students.


Choose from two posters, one color and one grayscale, you can post in the classroom or use as reference or key for the cut and paste activities.


Page 3 - Color Poster


Page 4 - Grayscale Poster

Page 5 - Simple Cut and Paste Activity
Students cut the labels at the bottom of the page and paste them below the corresponding image.

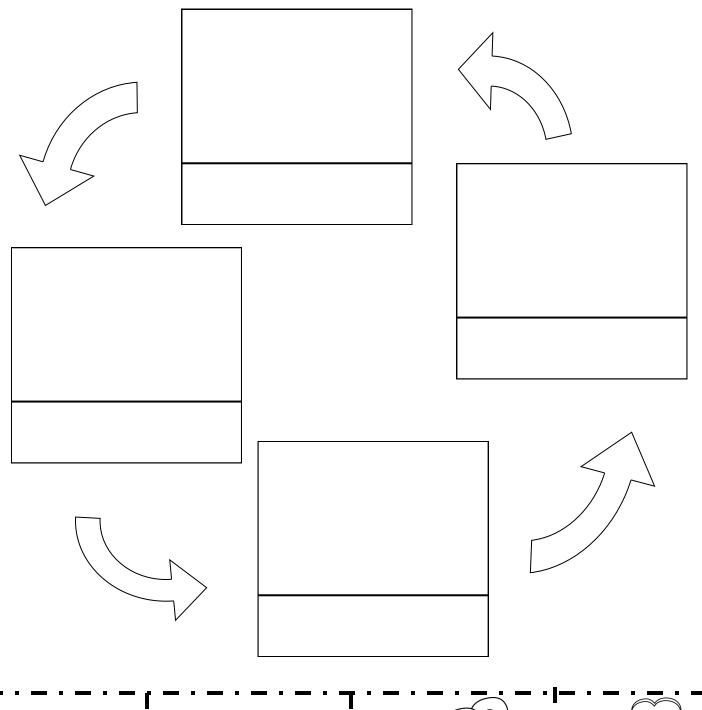
Page 6 - Double Cut and Paste Activity
Students cut the labels and the pictures of the stages
of the life cycle at the bottom of the page and paste
them into the flow chart. Careful! The labels do NOT
match the pictures above them! Students will need to
cut the labels and the pictures out separately.

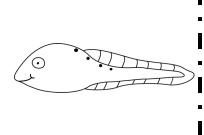





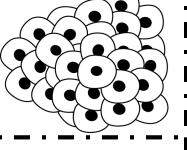



froglet tadpole adult frog eggs











froglet

tadpole

adult frog

eggs

I hope you enjoy this freebie!
If there is anything I can change to make
this more useful, please let me know!

Amy Maendel

My TPT store

vamyv@hotmail.com

Graphics from:

My Cute Graphics

Surfin' Through Second



Five Little Tadpoles

Science Rhyme: Life cycle of a frog

Directions: Read to someone at home using some feeling, (expression)!

Five Little tadpoles swimming near the shore.
The first one said, "Let's swim some more!"
The second one said, "Let's rest awhile!"
The third one said, "Swimming makes me smile!"
The fourth one said, "My legs are growing long!"
The fifth one said, "I'm getting very strong!"
Five little tadpoles will soon be frogs.
They'll jump from water and sit on logs.